

New Media TV & Satellite Modules



The New Media Modules offer a flexible build solution to a host of individual power socket outlet requirements. The clip fit grid modules are simple to install in their blank mounting plates.

Scolmore International Ltd, 1 Scolmore Park, Landsberg, Lichfield Road Ind. Estate, Tamworth, Staffordshire, B79 7XB

Telephone: 01827 63454 **E-mail:** sales@scolmore.com, technical@scolmore.com

Facsimile: 01827 63362





Product Range		
New Media TV & Satellite Modules		
MM405**	Single Satellite (Shielded) Module	
MM406**	Double Satellite Module	
MM410**	Single Female IEC (TV) (Shielded) Module	
MM415**	Single Male IEC (FM) (Shielded) Module	









MM405WH

MM406BK

MM410WH

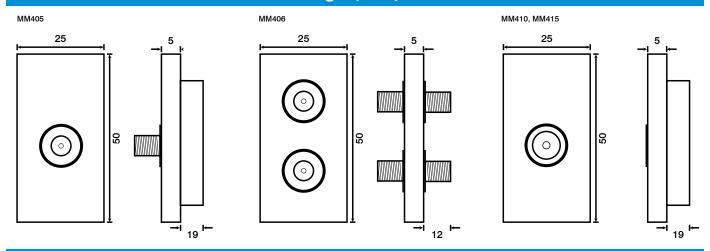
MM415BK

Facsimile: 01827 63362



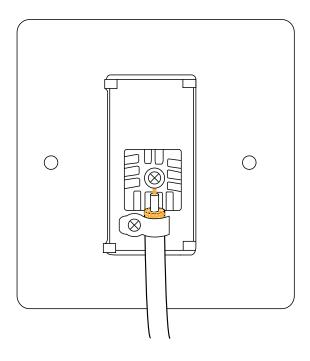


Product Dimensional Drawings (mm)

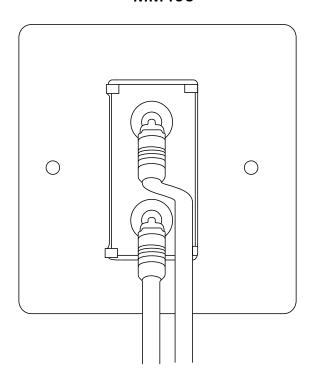


Wiring Diagram

MM405, MM410, MM415



MM406



Errors & Omissions excluded. Specification is subject to change without notice.

V1.0

Scolmore International Ltd, 1 Scolmore Park, Landsberg, Lichfield Road Ind. Estate, Tamworth, Staffordshire, B79 7XB

Telephone: 01827 63454 **E-mail:** sales@scolmore.com, technical@scolmore.com

Facsimile: 01827 63362





Technical Specification		
New Media TV & Satellite Modules		
Material Composition	Module: Polycarbonate	
Connection Type	Screw Terminal with Shielded Cage	
Back Box Depth	25mm - 47mm (Dependant on Mounting Plate Used)	
Module Size	Single Width (25mm x 50mm)	
Modular	Yes	
Warranty	1 Year	
IP Rating	IP20	
Operational Temperature	-5° to +40°C	
Standards	BS 3041-7:1996	
	BS 5733:1995 (where applicable)	

Additional Information

Standard Euro Module Size.

All Modules are Non-Isolated: Direct connection to aerial where two way signal is required i.e. Receiver/ Decoders.

Ensure that the mains supply is isolated before commencing installation and refer to the circuit diagram with the relevant product.

Bare earth cables must always be covered with appropriate sleeving and wired to the earth terminal.

Facsimile: 01827 63362



Scolmore International Ltd

1 Scolmore Park: Landsberg Lichfield Road Industrial Estate Tamworth, Staffordshire B79 7XB

t: 01827 63454

f: 01827 63362

e: sales@scolmore.com w: www.scolmore.com

DECLARATION OF CONFORMITY

1. Issuer Name Scolmore International Limited

2. Issuer Address 1 Scolmore Park, Landsberg,

> Lichfield Road Industrial Estate, Tamworth, Staffordshire, B79 7XB

3. Object(s) of Declaration New Media Range

> a. Group TV & Satellite Modules

b. Model No. MM405, MM406, MM410, MM415

- 4. The object of the declaration described above is in conformity with the requirements of the following Legislations:
- 5. All products contained within the aforementioned comply with the relevant standards and requirements listed below.

BS 3041-7: 1996

BS 5733: 1995 (where applicable)

6. I hereby declare that the equipment named above has been designed to comply with the relevant sections of the above referenced specifications. The unit complies with all applicable Essential Requirements of the Directives.

In conjunction with the above all manufacture and process controls are in accordance with ISO 9001:2008

Signed, for and on behalf of: Scolmore International Limited

Steven Bettson BSc - Senior Technical Support Engineer

CE15







